## Industrial USB I/O Modules

USB Data Acquisition (DAQ)	Series Overview	20-2
USB I/O Module Selection G	uide	20-4
USB Hubs		
USB-4620 USB-4622	5-port Full-speed Isolated USB 2.0 Hub 5-port High-speed USB 2.0 Hub	20-6
USB DAQ Modules		
USB-4702 USB-4704	10 kS/s, 12-bit, 8-ch Multifunction USB Module 48 kS/s, 14-bit, 8-ch Multifunction USB Module	20-7
USB-4711A	150 kS/s, 12-bit, 16-ch Multifunction USB Module	20-8
USB-4716	200 kS/s, 16-bit, 16-ch Multifunction USB Module	20-9
USB-4718	8-ch Thermocouple Input USB Module with 8-ch Isolated Digital Input	20-10
USB-4750	32-ch Isolated Digital I/O USB Module	20-11
USB-4751 USB-4751L	48-ch Digital I/O USB Module 24-ch Digital I/O USB Module	20-12
USB-4761	8-ch Relay and 8-ch Isolated Digital Input USB Module	20-13
USB GPIB Modules		
USB-4671	GPIB USB Module	20-14

20

To view all of Advantech's Industrial USB I/O Modules, please visit www.advantech.com/products.

TITIT

## **USB** Data Acquisition (DAQ) **Series Overview**



## Introduction

USB data acquisition products are becoming very popular in the field. Many customers in Asia have utilized our plug-in data acquisition, motion control and communication cards to develop machines, and then distribute them to China, Thailand, Vietnam ... and beyond. So far the machine builders needed to bring many tools and spare parts to the end-customer for after service work.

Now we offer a better solution, engineers can just use a notebook and a USB data acquisition module to do the job. Because all the specifications are the same, engineers can directly evaluate the program and troubleshoot on their notebooks.

Besides, the embedded controller is well proved by several industrial applications, and now can provide faster fanless low-power CPU with USB 2.0 interface. The idea is coming to separate computing platform and data acquisition interface into two parts.

The technology of computing platform is always changing. People can enjoy high-stability and high-performance computing platform by leverage those latest embedded technology, also to save the maintenance cost and system upgrade effort.

On the other hand, the data acquisition and control interface technology is not changing frequently. Most of the time those interfaces come together with cable and terminal board, engineers intend to keep the same configuration to provide the stable and reliable data acquisition and control system. That means its life cycle is longer than computing platform, and engineers can reduce the effort by maintain two parts separately.

The transmission rate of USB 2.0 is 480 Mb/s, which can provide the same performance as general purpose PCI-bus data acquisition and control cards. With Advantech's innovative designed on the screw-type USB connection cable, the Advantech USB-based data acquisition and control modules are the next generation solution for industrial test and measurement applications.

## Portable, Easy to Install & Use

#### The Key Benefits of USB DAQ Modules Are:

Plug & Play

- Advantech USB data acquisition series features the plug & play function that users can install/setup the devices and ready to go within seconds.

Single Cable Connection with PC

- The USB series connects to the user's host system via a shielded USB cable and are powered through this cable, which saves users from the annoying wiring and extra accessory costs.

#### Best Companion for Notebook

- The bus-powered design and compact size make Advantech USB data acquisition series the best mate for the notebook.

### Features

- USB 2.0 Hub and data acquisition & control modules
- Full family extend compatible with PCI-bus data acquisition & control cards
- Versatile mounting methods wall, panel, DIN-rail, and VESA
- Palm sized and bus-powered
- Detachable screw terminal on modules
- Ready-to-Use software and drivers

#### 480 Mb/s Transmission Rates

- High speed data transmission realizes the high-performance and high-accuracy on the USB data acquisition.

#### **Design Concepts**

#### Efficient

- Advantech USB data acquisition series needs no external power source and can get rid of the power cord and adapters, give users the most convenience on the field side applications.

#### Portable

- The palm-sized and light-weight USB data acquisition series is suitable for hand carry when you travel to exhibitions or business shows.

#### Sneedv

- 480Mbps data transmission rate is 20,000 times faster than traditional RS-485 based I/O, making the USB series possible to achieve heavy-loaded tasks.

#### Integrated

- All the analog input, analog output, digital input, and digital output functions are integrated into the USB series. Users can get multiple functions by getting only module on hand

#### - Convenient

- The built-in wiring terminals facilitate the operations without using any wiring cables or terminal boards.



Sneedy

Efficient

Convenient

**Extending Benefits to PCI Card Users** Our concept is to keep the same specification as our existed PCI data acquisition cards.

- The same specifications and drivers as PCI cards
- For R&D, easy to develop and diagnose the system
- -The same H/W and S/W between development and run-time -Save time and effort on simulation and troubleshooting

USB Module	PCI Card	Functions
USB-4716	PCI-1716	200 kS/s, 16-bit Multifunction
USB-4750	PCI-1750	32-ch Isolated Digital I/O
USB-4751	PCI-1751	48-ch Digital I/O
USB-4761	PCI-1761	8-ch Relay and 8-ch Isolated Digital Input
USB-4671	PCI-1671UP	GPIB Device

\*Note: For more detailed specifications, please refer to the respective product pages.

## Advantech USB Data Acquisition (DAQ) Series

#### **Mounting Scheme of USB DAQ Modules**

Advantech provides versatile mounting methods to fit the demand in the field.

DIN-rail Mount

- Advantech's USB DAQ modules come with a bracket that facilitates the DIN-rail mounting onto some streamlined system with Industry standards.

Wall/Panel Mount

 The wallmount kit can help users hang their modules on the wall or other flat surfaces.

VESA Mount

 The VESA bracket can mount the USB data acquisition module to the VESA-ready appliances, such as Advantech's touch panel computers (TPC series) and the flat panel monitors (FPM series).







DIN-rail Mount

Wall/Panel Mount

**VESA** Mount

#### Lockable USB Connector\*

The standard USB cable is designed for easy plug and remove, but it's not suitable in industrial application. However the USB 2.0 is one of the high-speed and high-reliable extension interface, Advantech invests R&D effort to provide screw-type USB connection cable. With this innovative cable, the USB-based data acquisition module can be connected firmly.

\* Note: USB-4702 and USB-4704 do not support this feature.



Robust & Anti-vibration (P/N: USB-LOCKCABLE-AE)

Advantech also provides another innovated accessory for making the other end of USB cable can be connected to UNO and TPC's USB port firmly. We provide the complete embedded data acquisition and control solution.



#### Lockable Casing for Type A USB Connector

#### Software Support for the USB DAQ Series

Advantech provides five software solutions for USB-based data acquisition and control modules.

#### WaveScan

 WaveScan is a real-time waveform display utility capable of displaying on the screen and storing the incoming data into users' HDD. In the version 2.0, moreover, WaveScan extends its support list to all our PCI cards. The A-DAQ-based design concept gives more flexibility to the users by designing their own WaveScan edition.

#### A-DAQ Pro

 A-DAQ Pro is a collection of ActiveX controls for performing I/O operations within any compatible ActiveX control container, such as Visual Basic, Delphi, etc. You can easily perform the I/O operations through properties, events and methods. With A-DAQ Pro, you can perform versatile I/O operations to control your Advantech devices.

#### LabVIEW driver

- Advantech DAQNavi LabVIEW drivers enable you to use Advantech plug-in I/O cards with LabVIEW software. The LabVIEW driver forms an interface between Advantech DAQ devices and DLL drivers, which contain all the relevant functions to control Advantech plug-in I/O cards and the LabVIEW software. LabVIEW driver forms a VI (virtual instrument) in the LabVIEW package, which enables other applications to be used in conjunction with Advantech plug-in I/O cards.

#### DLL driver

- For Windows programmers, Advantech provides the complete set of Windows platform DLL drivers and OCX support for Windows 2000/XP/Vista/7.



## USB I/O Module Selection Guide

E AL	and the second s	 	

Category				Multifu	Inction		Analog Input
Bus					USB		
Model			USB-4702	USB-4704	USB-4711A	USB-4716	USB-4718
		Resolution	12 bits	14 bits	12 bits	16 bits	16 bits
	General	Channels	8 S.E./4 Diff.	8 S.E./4 Diff.	16 S.E./8 Diff.	16 S.E./8 Diff.	8 Diff.
	Spec.	Onboard FIFO	512 samples	512 samples	1,024 samples	1,024 samples	-
		Sampling Rate	10 kS/s	48 kS/s	150 kS/s	200 kS/s	10 S/s (shared)
		Unipolar Inputs (V)	-	-	-	0 ~ 10, 0 ~ 5, 0 ~ 2.5, 0 ~ 1.25	J,K,T,E,R,S,B types
Analog Input	Input Ranges	Bipolar Inputs (V)	S.E.: ± 10 Diff.: ±1, ±1.25, ± 2, ± 2.5, ±4, ±5, ±10, ±20	S.E.: $\pm$ 10 Diff.: $\pm$ 1, $\pm$ 1.25, $\pm$ 2, $\pm$ 2.5, $\pm$ 4, $\pm$ 5, $\pm$ 10, $\pm$ 20	±10, ±5, ±2.5, ±1.25, ±0.625	±10, ±5, ±2.5, ±1.25, ±0.625	-
		Configurable Per-Channel	√	$\checkmark$	$\checkmark$	$\checkmark$	√
	Trigger Mode	Pacer/Software/ External Pulse	~	$\checkmark$	$\checkmark$	$\checkmark$	Software
	Data	Software	✓	✓	$\checkmark$	$\checkmark$	$\checkmark$
	Transfer Mode	DMA	-	-	-	-	-
	Re	solution	12 bits	12 bits	12 bits	16 bits	-
Analog	Cł	nannels	2	2	2	2	-
Output	Output	t Range (V)	0~5	0~5	0 ~ 5, 0 ~ 10, ±5, ±10	0 ~ 5, 0 ~ 10, ±5, ±10	-
	Output Rate		Static update	Static update	Static update	Static update	-
Digital	Digital Input Channels		8	8	8	8	8 (Isolated)
ΙĬΟ	Output Channels		8	8	8	8	8 (Isolated)
_	Channels		1	1	1	1	-
Timer/ Counter	Resolution		32 bits	32 bits	32 bits	32 bits	-
	Max. Input Frequency		5 MHz	5 MHz	1 kHz	1 kHz	-
	Isolation Vo	oltage	-	-	-	-	2,500 VDC
	BoardID S	witch	Software	Software	Software	Software	Software
	Dimensions	s (mm)	70 x 70	132 x 80 x 32	132 x 80 x 32	132 x 80 x 32	132 x 80 x 32
	Connec	tor	1 x DB37	Onboard screw terminal	Onboard screw terminal	Onboard screw terminal	Onboard screw terminal
Windo	ows 2000/XP [	Driver and SDK	$\checkmark$	$\checkmark$	$\checkmark$	$\checkmark$	$\checkmark$
Win	idows Vista Dri	ver and SDK	$\checkmark$	$\checkmark$	$\checkmark$	$\checkmark$	$\checkmark$
Window	vs 7 Driver and	SDK (DAQNavi)	$\checkmark$	$\checkmark$	$\checkmark$	$\checkmark$	$\checkmark$
	Win CE 5.0/6	.0 Driver	-	-	$\checkmark$	$\checkmark$	$\checkmark$
	Linux Dr	iver	-	-	$\checkmark$	$\checkmark$	$\checkmark$
	A-DAQ Pro S	oftware	$\checkmark$	$\checkmark$	$\checkmark$	$\checkmark$	$\checkmark$
	Labview I/O	Driver	$\checkmark$	$\checkmark$	$\checkmark$	$\checkmark$	$\checkmark$
	Page		20-7	20-7	20-8	20-9	20-10

## **Selection Guide**





	Catagory		Non-Isolate	d Digital I/O	Isolated [	Digital I/O
	Bus			US	SB	
Model			USB-4751	USB-4751L	USB-4750	USB-4761
	Input	Channels	48	24	-	-
TTL DI/O		Channels	40	24	-	-
	Output	Sink Current	8 mA @ 0.4 V	8 mA @ 0.4 V	-	-
		Source Current	4 mA @ 2.4 V	4 mA @ 2.4 V	-	-
		Channels		-	16	8
	Input	Isolation Voltage	-	-	2,500 VDC	2,500 VDC
		Input Range	-	-	$5 \sim 50 V_{\text{DC}}$	$5 \sim 30 V_{\text{DC}}$
Isolated DI/O		Channels	-	-	16	8 x Form C
		Isolation Voltage		-	2,500 V <sub>DC</sub>	2,500 V <sub>DC</sub>
	Output	Output Range	-	-	$5 \sim 40 V_{DC}$	-
		Max. Sink Current	-	-	100 mA max. per channel	0.25 A @ 250 V <sub>AC</sub> , 2 A @ 30 V <sub>DC</sub>
Channels Timer/Counter Resolution		2	2	2	-	
		32 bits	32 bits	32 bits	-	
	Max.	Input Frequency	10 MHz	10 MHz	1 MHz	-
Advanced Function	Output	Status Read Back	√	$\checkmark$	$\checkmark$	$\checkmark$
lsc	olation Voltag	е	-	-	2,500 VDC	2,500 VDC
Bo	pardID Switch	۱ <u> </u>	Software			
Din	nensions (mn	n)	132 x 80 x 32	132 x 80 x 32	132 x 80 x 32	132 x 80 x 32
	Connector		2 x opto-22 compatiable box header	1 x opto-22 compatiable box header	Onboard screw terminal	Onboard screw terminal
Windows 20	000/XP Drive	r and SDK	✓	✓	$\checkmark$	$\checkmark$
Windows	Vista Driver a	and SDK	✓	✓	$\checkmark$	$\checkmark$
Window	s 7 Driver an	d SDK	✓	✓	$\checkmark$	$\checkmark$
Win 0	CE 5.0/6.0 Dr	iver	✓	✓	$\checkmark$	$\checkmark$
	Linux Driver		✓	✓	$\checkmark$	$\checkmark$
A-DA	AQ Pro Softw	are	✓	✓	$\checkmark$	$\checkmark$
Lab	view I/O Driv	er	✓	✓	$\checkmark$	$\checkmark$
	Page		20-12	20-12	20-11	20-13

## USB-4620 **USB-4622**

## 5-port Full-speed Isolated USB 2.0 Hub

## 5-port High-speed USB 2.0 Hub



## **Features**

- 5 downstream USB 2.0 ports
- Compatible with USB 2.0 Full-speed
- 3,000 V<sub>DC</sub> voltage isolation for each downstream port
- Suitable for DIN-rail mounting
- One lockable USB cable included
- 10 ~ 30 V<sub>DC</sub> power input (power adapter not included\*)

## **Specifications**

#### Connectivity

- Ports
- Compatibility
- Transfer Speed
- Supply Current

#### General Housing

Plastic (ABS+PC)

12 Mbps

Dimensions (L x W x H) 132 x 80 x 32 mm (5.2" x 3.15" x 1.26")

USB 2.0 Full-speed

500 mA max. per channel

- DC Input
- Power Consumption 24 V @ 36 mA
- Operating Temperature 0 ~ 60°C (32 ~ 140°F)
- Storage Temperature -20 ~ 70°C (-4 ~ 158°F)
- Storage Humidity

#### Protection

Isolation Protection 3.000 Vpc

## **Ordering Information**

USB-4620-AE

## 5-port Full-speed Isolated USB 2.0 Hub

5 ~ 95% RH non-condensing

#### Accessories

- PWR-242-AE
- **1960004544**
- 1960005788 **VESA Mount Bracket**
- USB-LOCKCABLE-AE 1.8 M Lockable USB 2.0 Cable with Screw Kit

Wallmount Bracket

**DIN-rail Power Supply** 



## **Features**

- 5 downstream USB 2.0 ports
- Compatible with USB 2.0 High-speed, USB 2.0 Full-speed, USB 1.0
- 480 Mbps high-speed data transfer
- LED indicator
- Suitable for DIN-rail mounting
- One lockable USB cable included
- 10 ~ 30 V<sub>DC</sub> power input (power adapter not included\*)

## **Specifications**

#### Connectivity

- Ports
- Compatibility
- Transfer Speed 480 Mbps/12 Mbps/1.5 Mbps 500 mA max. per channel
- Supply Current

#### General

- Housina
- Plastic (ABS+PC)

Upstream x 1 (Type B) Downstream x 5 (Type A)

USB 2.0 High-speed, USB 2.0 Full-speed, USB 1.0

- Dimensions (L x W x H) 132 x 80 x 32 mm (5.2" x 3.15" x 1.26")
- $10 \sim 30 V_{DC}$
- 24 V @ 36 mA
- Operating Temperature 0 ~ 60°C (32 ~ 140°F)
- Storage Temperature -20 ~ 70°C (-4 ~ 158°F)
- 5~95% RH non-condensing Storage Humidity

## **Ordering Information**

USB-4622-BE

- PWR-242-AE **DIN-rail Power Supply** 1960004544 Wallmount Bracket

- Industrial USB I/O Modules **AD\ANTECH**
- 20-6

- DC Input
  - Power Consumption

  - Accessories

- 1960005788 VESA Mount Bracket
  - 1.8 M Lockable USB 2.0 Cable with Screw Kit

5-port High-speed USB 2.0 Hub


- - - USB-LOCKCABLE-AE

- $10 \sim 30 V_{DC}$

Upstream x 1 (Type B) Downstream x 5 (Type A)

## **USB-4702** USB-4704

10 kS/s, 12-bit, 8-ch **Multifunction USB Module** 48 kS/s, 14-bit, 8-ch **Multifunction USB Module** 



### **Features**

- Supports USB 2.0
- Portable
- Bus-powered
- 8 x analog input channels
- 12-bit (USB-4702), 14-bit (USB-4704) resolution AI
- Sampling rates up to 10 kS/s (USB-4702), 48 kS/s (USB-4704)
- 8-ch DI/8-ch DO. 2-ch AO and one 32-bit counter

8

3.3 V/TTL

32 bits



## Introduction

USB-4702/4704 are low-cost USB data acquisition modules. You no longer need to open the chassis to install DAQ modules. Just plug in the module, then get the data. It's easy and efficient. Reliable and rugged enough for industrial applications, yet inexpensive enough for home projects, USB-4702/4704 are the perfect way to add measurement and control capability to any USB capable computer. It obtains all required power from the USB port, so no external power connection is ever required. With the features of USB-4702/4704, they are your most cost effective choice of lab or production line test & measurement tool.

## **Specifications**

#### **Analog Input**

Chan	nels

Resolution

USB-4702: Single-ended: 11 bits Differential: 12 bits USB-4704: Single-ended: 13 bits Differential: 14 bits USB-4702: 10 kS/s max.

8 single-ended/4 differential (software programmable)

USB-4704: 48 kS/s max

Note: The sampling rate for each channels will be affected by used channel number. For example, if 4 channels of USB-4704 are used, the sampling rate is 48k/4 = 12 kS/s per channel

- FIFO Size
- 512 samples **Overvoltage Protection** 30 Vp-p
- Input Impedance 127 kΩ
- Sampling Modes

Max. Sampling Rate

Software, onboard programmable pacer, and external Input Range (V, software programmable) & Absolute Accuracy 

Single Ended		±10	N/A	N/A	N/A	N/A	N/A	N/A	N/A	N/A
Differential		N/A	±1	±1.25	±2	±2.5	±4	±5	±10	±20
Absolute	USB- 4702	0.2	0.15	0.15	0.15	0.15	0.15	0.15	0.15	0.15
Accuracy (% of FSR)*	USB- 4704	0.15	0.1	0.1	0.1	0.1	0.1	0.1	0.15	0.15

(V, software programmable) 0~5

Differential non-linearity: ±5 LSB

\*: ±1 LSB is added as the derivative for absolute accuracy

2

12 bits

0.7 V/µs

5 mA

51 Ω

Static update

Single output

Relative: ±12 LSB

#### **Analog Output**

- Channels
- Resolution
- **Output Rate**
- **Output Range**
- Slew Rate
- **Driving Capability**
- **Output Impedance Operation Mode**
- Accuracy
- **Digital Input**
- Channels
- Compatibility
- Input Voltage
- 8 3.3 V/5 V/TTL Logic 0: 0.8 V max. Logic 1: 2.0 V min.

#### **Digital Output**

- Channels
- Compatibility **Output Voltage**

#### Counter

•

- Channels Resolution
- Compatibility
- 3.3 V/TTL Max. Input Frequency 5 MHz

#### General

- Bus Type I/O Connector
- Dimensions (L x W)
- Power Consumption

- Storage Temperature
- **Storage Humidity**
- USB-4702-AE
- USB-4704-AE

#### Accessories

- PCL-10137-1E
- PCL-10137-2E
- PCL-10137-3E
  - ADAM-3937-BE 1960004544
  - 1960005788

DB37 Cable, 1m DB37 Cable, 2m DB37 Cable 3m DB37 DIN-rail Wiring Board Wallmount Bracket VESA Mount Bracket

AD\ANTECH

20-7

USB 2.0 USB-4702: 1 x DB37 female connector USB-4704: Onboard screw terminal USB-4702: 70 x 70 mm (2.76" x 2.76") USB-4704: 132 x 80 x 32 mm (5.2" x 3.15" x 1.26") Typical: 5 V @ 100 mA

Max.: 5 V @ 500 mA

0~55°C (32~131°F)

-20 ~ 70°C (-4 ~ 158°F)

5 ~ 95% RH non-condensing (refer to IEC 68-2-3)

10 kS/s, 12-bit, 8-ch Multi. USB Module

48 kS/s, 14-bit, 8-ch Multi. USB Module

Logic 0: 0.4 V max.@ 4 mA (sink) Logic 1: 3.5 V min.@ 4 mA (source)

- **Operating Temperature**
- Ordering Information

# USB-4711A

## 150 kS/s, 12-bit, 16-ch Multifunction **USB Module**



### **Features**

- Supports USB 2.0
- Portable
- Bus-powered
- 16 analog input channels .
- 12-bit resolution Al
- Sampling rate up to 150 kS/s
- 8-ch DI/8-ch DO, 2-ch AO and one 32-bit counter
- Detachable screw terminal on modules
- Suitable for DIN-rail mounting .
- One lockable USB cable for secure connection included

## Introduction

The USB-4700 series consists of true plug & play data acquisition modules. You no longer need to open the chassis to install DAQ modules. Just plug in the module, then get the data. It's easy and efficient. Reliable and rugged enough for industrial applications, yet inexpensive enough for home projects, the USB-4700 series module is the perfect way to add measurement and control capability to any USB capable computer. The USB-4700 series is fully plug & play and with onboard terminal block for easy usage. It obtains all required power from the USB port, so no external power connection is ever required. USB-4711A is a multifunction module, with 16-ch Analog Input, 2-ch Analog Output, 16-ch Digital I/O and counter channel which is able to output a constant frequency square wave. With the features of USB-4700 series; USB-4711A is your most cost effective choice of lab or production line test & measurement tool.

## **Specifications**

#### **Analog Input**

- Channels 16 single-ended/8 differential (software programmable)
- 12 bits Resolution
- Max. Sampling Rate 150 kS/s max.

Note: The sampling rate for each channels will be affected by used channel number. For example, if 4 channels are used, the sampling rate is 150k/4 = 37.5 kS/s per channel.

- FIFO Size 1,024 samples
- Overvoltage Protection 30 Vp-p  $1 \, \text{G}\Omega$
- Input Impedance
- Sampling Modes Software, onboard programmable pacer, and external

Input Range (V, software programmable) & Absolute Accuracy

Bipolar	± 10	± 5	± 2.5	± 1.25	± 0.625
Absolute Accuracy (% of FSR)*	0.1	0.1	0.2	0.2	0.4

\*: ±1 LSB is added as the derivative for absolute accuracy

#### **Analog Output**

······································		
<ul> <li>Channels</li> </ul>	2	
<ul> <li>Resolution</li> </ul>	12 bits	
<ul> <li>Output Rate</li> </ul>	Static update	
<ul> <li>Output Range</li> </ul>	(V, software p	programmable)
Internal Reference	Unipolar	0 ~ 5, 0 ~ 10
Internal Reference	Bipolar	±5, ±10
Slew Rate	0.15 V/µs	
<ul> <li>Driving Capability</li> </ul>	2 mA @ 10 \	/
<ul> <li>Output Impedance</li> </ul>	$0.5 \Omega$	
<ul> <li>Operation Mode</li> </ul>	Single output	t
<ul> <li>Accuracy</li> </ul>	Relative: ±1 l	_SB

Differential non-linearity: ±1 LSB

#### **Digital Input**

Channels	8
Compatibility	3.3 V/5 V/TTL
Input Voltage	Logic 0: 0.8 V max. Logic 1: 2.0 V min.

#### **Digital Output**

Channels	8
Compatibility	3.3 V/TTL
Output Voltage	Logic 0: 0.8 V max.@ 4 mA (sink) Logic 1: 2.0 V min.@ 4 mA (source)

#### **Event Counter**

- Channels 1 Compatibility 3.3 V/TTL
- Max. Input Frequency 1 kHz

#### General

- USB 2.0 Bus Type I/O Connector Onboard screw terminal Dimensions (L x W x H) 132 x 80 x 32 mm (5.2" x 3.15" x 1.26") Power Consumption Typical: 5 V @ 340 mA
- Max.: 5 V @ 440 mA
- Operating Temperature 0 ~ 60°C (32 ~ 140°F) (refer to IEC 68-2-1, 2)
- Storage Temperature -20 ~ 70°C (-4 ~ 158°F)
- Storage Humidity 5 ~ 95% RH non-condensing (refer to IEC 68-2-3)

## **Ordering Information**

USB-4711A-AE 150 kS/s, 12-bit, 16-ch Multi. USB Module


Wallmount Bracket

VESA Mount Bracket

- Accessories
- 1960004544
  - 1960005788

Industrial USB I/O Modules AD\ANTECH

## 200 kS/s, 16-bit, 16-ch Multifunction **USB Module**



### **Features**

- Supports USB 2.0
- Portable
- Bus-powered
- 16 analog input channels .
- 16-bit resolution AI
- Sampling rate up to 200 kS/s
- 8-ch DI/8-ch DO. 2-ch AO and one 32-bit counter
- Detachable screw terminal on modules •
- Suitable for DIN-rail mounting .
- One lockable USB cable for secure connection included

## Introduction

The USB-4700 series consists of true plug & play data acquisition devices. No more opening up your computer chassis to install boards-just plug in the module, then get the data. It's easy and efficient. USB-4716 offers 16 single-ended/8 differential inputs with 16-bit resolution, up to 200 kS/s throughput, 16 digital I/O lines and 1 user counter, add two 16-bit analog outputs. The high performance makes USB-4716 your best choice for test & measurement applications in the production line or in the lab.

Reliable and rugged enough for industrial applications, yet inexpensive enough for home projects, the USB-4716 is the perfect way to add measurement and control capability to any USB capable computer. The USB-4700 series is fully plug & play and easy to use. It obtains all required power from the USB port, so no external power connection is ever required.

## **Specifications**

#### **Analog Input**

- Channels 16 single-ended/ 8 differential (software programmable)
- Resolution Max. Sampling Rate
  - 16 bits 200 kS/s (for USB 2.0)

Note: The sampling rate for each channels will be affected by used channel number. For example, if 4 channels are used, the sampling rate is 200k/4 = 50 kS/s per channel.

- FIFO Size
- 1,024 samples Overvoltage Protection 30 Vp-p
- Input Impedance 1GΩ
- Sampling Modes Software, onboard programmable pacer, or external

Input Range (V, software programmable) & Absolute Accuracy

Single Ended	N/A	0 ~ 10	0~5	0 ~ 2.5	0~1.25
Differential	±10	±5	±2.5	±1.25	±0.625
Absolute Accuracy (% of FSR)*	0.05	0.03	0.03	0.05	0.1

\*: ±1 LSB is added as the derivative for absolute accuracy

#### Analog Autnut

- Channele	0	
<ul> <li>Channels</li> <li>Resolution</li> </ul>	2 16 bits	
<ul> <li>Output Rate</li> </ul>	Static update	
<ul> <li>Output Range</li> </ul>	(V, software programmable)	
Internal Reference	Unipolar	0~5,0~10
	Bipolar	±5, ±10
<ul> <li>Slew Rate</li> <li>Driving Capability</li> <li>Output Impedance</li> <li>Operation Mode</li> </ul>		

- Operation Mode Accuracy Relative: ±1 LSB

#### **Digital Input**

- Channels
- Compatibility Input Voltage

8 3.3 V/5 V/TTL Logic 0: 1.0 V max. Logic 1: 2.0 V min.

#### **Digital Output**

- Channels Compatibility 3.3 V/TTL Logic 0: 0.4 V max. **Output Voltage** Logic 1: 2.4 V min. Output Capability Sink: 6 mA (sink) Source: 6 mA (source)
- Channels
  - Compatibility 3.3V/TTL Max. Input Frequency 1 kHz

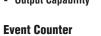
#### General

- Bus Type USB 2.0 I/O Connector
- Onboard screw terminal Dimensions (L x W x H) 132 x 80 x 32 mm (5.2" x 3.15" x 1.26")
- Typical: 5 V @ 360 mA **Power Consumption**
- Max.: 5 V @ 450 mA
- **Operating Temperature** 0 ~ 60°C (32 ~ 158°F) (refer to IEC 68-2-1, 2)
- **Storage Temperature** -20 ~ 70°C (-4 ~ 158°F)
- Operating Humidity 5 ~ 85% RH non-condensing (refer to IEC 68-1, -2, -3) Storage Humidity
  - 5 ~ 95% RH non-condensing (refer to IEC 68-1, -2, -3)

## **Ordering Information**

#### USB-4716-AE

- 200 kS/s, 16-bit, 16-ch Multi. USB Module
- Accessories 1960004544
- 1960005788
- Wallmount Bracket VESA Mount Bracket



## 8-ch Thermocouple Input USB Module with 8-ch Isolated Digital Input



### **Features**

- Supports USB 2.0
- Supports voltage, current, and thermocouple inputs
- Bus-powered
- 8 thermocouple input channels .
- 2,500 V<sub>DC</sub> isolation
- Supports 4 ~ 20 mA current input
- Detachable screw terminal on modules
- 8-ch isolated DI and 8-ch isolated DO
- Suitable for DIN-rail mounting .
- One lockable USB cable for secure connection included

## Introduction

The USB-4700 series consists of true plug & play data acquisition devices. No more opening up your computer chassis to install boards-just plug in the module, then get the data. It's easy and efficient. USB-4718 offers 8 thermocouple inputs with 16-bit resolution, up to 0.1% input range accuracy. Portable design makes the USB-4718 suitable for the field research. Also the input channels can be set separately make it possible handling multiple types of sensor with only one USB-4718 module.

Reliable and rugged enough for industrial applications, yet inexpensive enough for home projects, the USB-4718 is the perfect way to add measurement and control capability to any USB capable computer. The USB-4700 series is fully plug and play and easy to use. It obtains all required power from the USB port, so no external power connection is ever required.

## **Specifications**

#### **Analog Input**

- Accuracy ±0.1% for voltage input
- Bandwidth
- Channels
- Ch. Independent Conf. Yes
- CMR @ 50/60 Hz 92 dB min.
- Resolution
- Input Impedance  $1.8 M\Omega$
- Input Range
- 0 ~ 15 mV, 0 ~ 50 mV, 0 ~ 100 mV, 0 ~ 500 mV, 0 ~ 1 V, 0 ~ 2.5 V, 0 ~ 20 mA, 4 ~ 20 mA Input Types Thermocouple, mV, V, mA

13.1 Hz @ 50 Hz.

15.72 Hz @ 60 Hz

8 differential

16 bits

 Sampling Rate 10 S/s (shared for all channels)

Note: The sampling rate for each channel is fixed due to the hardware design. It is 10/8 = 1.25 S/s per channel no matter how many channels you use. ±25 ppm/°C

- Span Drift
- T/C Type and Temperature Ranges

J	0 ~ 760°C	R	500 ~ 1750°C
K	0 ~ 1370°C	S	500 ~ 1750°C
Т	-100 ~ 400°C	B	500 ~ 1800°C
Е	0 ~ 1000°C		

- TVS/ESD Protection
- Zero Drift

#### **Isolated Digital Input**

- Channels
- Input Voltage
- 8 Logic 0: 2 V max. Logic 1: 5 V min. (30 V max.)

Built-in

±0.3 µV/°C

- Isolation Protection 2,500 VDC
- Opto-isolator Response 25 µs

#### **Isolated Digital Output**

- Channels
- Output Type
- Isolation Protection
  - 2,500 V<sub>DC</sub>
- Output Voltage 5 ~ 30 Vpc, 1.1 A max./ total

8

Sink (NPN)

- Sink Current 200 mA max./channel
- Opto-isolator Response 25 µs

#### General

- Bus Type
- USB 2.0
- I/O Connector Onboard screw terminal
- Dimensions (Lx W x H) 132 x 80 x 32 mm (5.2" x 3.15" x 1.26")
- **Power Consumption** 100 mA @ 5 V
- Watchdog Timer •
- 1.6 sec. (system) Operating Temperature 0 ~ 60°C (32 ~ 140°F) (refer to IEC 68-2-1, 2) •

8-ch Thermocouple Input USB Module

- Storage Temperature -20 ~ 70°C (-4 ~ 158°F)
- 5 ~ 95% RH non-condensing (refer to IEC 68-2-3) Storage Humidity

## **Ordering Information**

USB-4718-AE

#### Accessories

1960004544	Wallmount Bracket
1960005788	VESA Mount Bracket

20-10

## 32-ch Isolated Digital I/O USB Module



#### **Features**

- Compatible with USB 1.1/2.0
- Bus-powered
- 16 isolated DI and 16 isolated DO channels
- High voltage isolation on all channels (2,500 V<sub>DC</sub>)
- High sink current on isolated output channels (100 mA/Channels)
- Supports 5 ~ 60 V<sub>DC</sub> isolated input channels
- Interrupt handling capability
- Timer/counter capability
- Suitable for DIN-rail mounting •
- One lockable USB cable for secure connection included

## Introduction

The USB-4700 series consists of true plug & play data acquisition devices. No more opening up your computer chassis to install boards-just plug in the module, then get the data. It's easy and efficient. USB-4750 is a 32-channel isolated digital I/O module. With isolation protection of 2,500 V<sub>DC</sub>, and dry contact support, USB-4750 is ideal for industrial applications where high-voltage protection is required. Each I/O channel of the USB-4750 corresponds to a bit in an I/O port. This makes USB-4750 very easy to program. This module also offers a counter or timer and one digital input interrupt lines to a PC. So users can then easily do configurations by software.

Reliable and rugged enough for industrial applications, yet inexpensive enough for home projects, the USB-4750 is the perfect way to add measurement and control capability to any USB capable computer. The USB-4750 is fully USB plug & play and easy to use. It obtains all required power from the USB port, so no external power connection is ever required.

## **Specifications**

#### **Isolated Digital Input**

- Channels
- Input Voltage
- Interrupt Capable Ch.
- 2 Isolation Protection 2,500 V<sub>DC</sub>

16

#### **Isolated Digital Output**

- Channels
- Output Type
- Isolation Protection
- Output Voltage
- Sink Current

#### **Isolated Counter**

- Channels
- 32-bit Resolution
- Max. Input Frequency 1 MHz
- Isolation Protection 2,500 V<sub>DC</sub>

#### General

Bus Type

I/O Connector

- USB 1.1/2.0
- Onboard screw terminal
- Dimensions (L x W x H) 132 x 80 x 32 mm (5.2" x 3.15" x 1.26")
- Power Consumption Typical: 5 V @ 200 mA
  - Max.: 5 V @ 300 mA
- Operating Temperature 0 ~ 60°C (32 ~ 140°F) (refer to IEC 68-2-1, 2)
- Storage Temperature -20 ~ 70°C (-4 ~ 158°F)
- Storage Humidity 5 ~ 95% RH, non-condensing (refer to IEC 68-2-3)

Wallmount Bracket

32-ch Isolated Digital I/O USB Module

## **Ordering Information**

USB-4750-AE

#### Accessories

- 1960004544 1960005788
  - VESA Mount Bracket

Online Download www.advantech.com/products

AD\ANTECH

16 Sink (NPN) 2,500 VDC

Logic 0: 2 V max.

Logic 1: 5 V min. (60 V max.) or dry contact

- $5 \sim 40 V_{\text{DC}}$ 
  - 100 mA max. per channel Total 1.1 A max.

2

## **USB-4751** USB-4751L

## 48-ch Digital I/O USB Module

## 24-ch Digital I/O USB Module



### **Features**

- Compatible with USB 1.1/2.0
- Portable
- Bus-powered
- 48/24 TTL digital I/O lines .
- Emulates mode 0 of 8255 PPI
- Buffered circuits for higher driving capacity than the 8255
- Interrupt handling capability
- Timer/Counter interrupt capability •
- Supports both dry and wet contact
- 50-pin Opto-22 compatible box header
- Suitable for DIN-rail mounting
- One lockable USB cable for secure connection included

## Introduction

The USB-4700 series consists of true plug & play data acquisition devices. No more opening up your computer chassis to install boards-just plug in the module, then get the data. It's easy and efficient. USB-4751/4751L is a 48/24-bit digital I/O module for the USB bus. Its 48/24 bits are divided into six/three 8-bit I/O ports and users can configure each port as input or output via software. USB-4751/USB-4751L also provides one event counter and three 16-bit timers, which can be cascaded to become a 32-bit timer.

## **Specifications**

#### **Digital Input**

-	Channels
---	----------

	USB-4751L: 24 (shared with output)
<ul> <li>Compatibility</li> </ul>	5 V/TTL
<ul> <li>Input Voltage</li> </ul>	Logic 0: 0.8 V max.
	Logic 1: 2 V min.

#### **Digital Output**

- Channels
- Compatibility
- Output Voltage
- Logic 1: 3.8 V min. Output Capability Sink: 12 mA @ 0.5 V

2

32-hit

5 V/TTL

Logic 0: 0.5 V max.

Source: 12 mA @ 3.8 V for single channels 5 mA @ 3.8 V for all channels in high status

USB-4751: 48 (shared with output)

USB-4751: 48 (shared with input)

USB-4751L: 24 (shared with input)

#### **Counter/Timer**

- Channels
- Resolution
- 10 MHz Max. Input Frequency

#### General

Bus Type

#### USB 1.1/2.0

I/O Connector

- 50-pin box headers, pin assignments are fully compatible with Opto-22 I/O module racks
- Dimensions (L x W x H) 132 x 80 x 32 mm (5.2" x 3.15" x 1.26")
- **Power Consumption** Max.: 5 V @ 500 mA
- Operating Temperature 0 ~ 60°C (32 ~ 140°F) (refer to IEC 68-2-1, 2)
- Storage Humidity

## **Ordering Information**

- USB-4751-AE 48-ch Digital I/O USB Module USB-4751L-AE 24-ch Digital I/O USB Module
- 1960005788

PCLD-782B-AE

- 50-pin Flat Cable, 1.2 m
- ADAM-3950-AE
- 50-pin DIN-rail Flat Cable Wiring Board
- 24-ch IDI Board w/ 20-pin & 50-pin Flat Cables
- PCLD-785B-AE 24-ch Relay Board w/ 20- pin & 50-pin Flat Cables

## Typical: 5 V @ 200 mA

- Storage Temperature -20 ~ 70°C (-4 ~ 158°F)
  - 5 ~ 95% RH, non-condensing (refer to IEC 68-2-3)

- Accessories
- 1960004544
- Wallmount Bracket VESA Mount Bracket
- PCL-10150-1.2E

## 8-ch Relay and 8-ch Isolated **Digital Input USB Module**



### **Features**

- Compatible with USB 1.1/2.0
- Portable .
- Bus-powered
- 8 relay output channels and 8 isolated digital input channels
- LED indicators to show activated relays
- 8 Form C type relay output channels
- High-voltage isolation on input channels (2,500 V<sub>DC</sub>)
- High ESD protection (2,000 V<sub>DC</sub>) •
- Wide input range (5  $\sim$  30 V<sub>DC</sub>) .
- Interrupt handling capability
- Detachable screw terminal on modules
- Suitable for DIN-rail mounting
- One lockable USB cable for secure connection included

## Introduction

The USB-4761 is a relay actuator and isolated digital input module for USB bus. It provides 8 optically-isolated digital inputs with isolation protection of 2,500 V<sub>DC</sub> for collecting digital inputs in noisy environments and 8 relay actuators for serving as on/off control devices or small power switches. For easy monitoring, each relay is equipped with one red LED to show its on/off status. The USB-4761's eight optically-isolated digital input channels are ideal for digital input in noisy environments or with floating potentials.

#### **Rugged Protection**

The USB-4761 digital input channels feature a rugged isolation protection for industrial, lab and machinery automation applications. It durably withstands voltage up to 2,500 V<sub>DC</sub>, protecting your host system from any incidental harms. If connected to an external input source with surge-protection, the USB-4761 can offer up to a maximum of 2,000 Voc ESD (Electrostatic Discharge) protection.

## **Specifications**

#### **Isolated Digital Input**

- Channels
- Input Voltage
  - Logic 1: 5 V min. (30 V max.)

Logic 0: 2 V max.

- Isolation Protection 2.500 Vpc
- Opto-Isolator Response 25 µs

#### **Relay Output**

- Contact Rating 0.25 A @ 250 VAC, 2 A @ 30 VDC
- Max. Switching Power 62.5 VA, 60 W
- Max. Switching Voltage 250 V<sub>AC</sub>, 220 V<sub>DC</sub>
- Max. Switching Current 5 A
- Min. Switching Voltage 100 µV
- Operate/Release Time typ. 3 / 2 ms, max. 5 / 4 ms
- Resistance

Contact: 50 m max. @ 10 mA/20 mV Insulation: 1 G $\Omega$  min. @ 500 V<sub>DC</sub>

Life Expectancy 5 x 107 cvcles tvp. @ 10 mA/12 V (Electrical) 2 x 105 cycles typ. @ 2000 mA/30 V

#### General

- Bus Type USB 1.1/2.0
- I/O Connector Onboard screw terminal
- Dimensions (L x W x H) 132 x 80 x 32 mm (5.2" x 3.15" x 1.26")
- Power Consumption
  - Typical: 5 V @ 60 mA Max.: 5 V @ 400 mA
- Operating Temperature 0 ~ 60°C (32 ~ 140°F) (IEC 68-2-1, 2)
- Storage Temperature -20 ~ 70°C (-4 ~ 158°F)
- Storage Humidity 5 ~ 95 % RH, non-condensing (IEC 68-2-3)

## **Ordering Information**

#### USB-4761-AE 8-ch Relay/Isolated Digital Input USB Module

#### Accessories

- 1960004544 1960005788
- Wallmount Bracket VESA Mount Bracket



## **GPIB USB Module**



### Features

- Supports USB 2.0
- Convenient portable design
- Bus-powered
- Complete IEEE 488.1 & 488.2 compatibility
- Full driver, library, and example support, including; Visual C++<sup>®</sup>, Visual C#<sup>®</sup>, Visual Basic<sup>®</sup>, Visual Basic .NET<sup>®</sup>, Delphi<sup>®</sup>, and LabView
- Provides powerful and easy-to-use configuration utility
- No GPIB cable required for instrument connection
- Plug & Play installation and configuration

## Introduction

USB-4671 is a high-performance USB Module with a GPIB interface. The module is fully compatible with IEEE 488.1 and 488.2 standards with USB 2.0 bus specification. With two driver control modes: controller mode and slave mode; USB-4671 can perform basic the IEEE 488 talker, listener and controller functions required by IEEE 488.2. You can also connect up to 15 GPIB instruments. Therefore, USB-4671 is especially suitable for instrument measurements and control.

Furthermore, USB-4671 also offers powerful testing features and a configuration utility that allows users to easily access and control instruments. USB-4671 offers a comprehensive supplementary controller driver database and provides standard IEEE-488 commands to help users develop applications. Users can use an interactive GPIB window interface to control devices directly without any need of programming.

## **Specifications**

#### GPIB

- Compatibility IEEE 488.1 & IEEE 488.2
- GPIB Transfer Rate 1.8 MB/s
- OS Support
- Library Support
- Delphi, LabView Max. GPIB Connections 15

#### General

- Bus Type USB 2.0
- I/O Connector 1 x 24-pin IEEE 488
- Storage Temperature -20 ~ 70°C (-4 ~ 158°F)
- **Operating Humidity** 10 ~ 90% RH, non-condensing
- Dimensions (L x W x H) 107 x 66 x 26 mm (4.21" x 2.6" x 1.02")

Windows 2000/XP/Vista and Win 7

Visual C++, Visual C#, Visual Basic, Visual Basic .NET,

## **Ordering Information**

- USB-4671-A
- Accessories
- PCL-10488-2

IEEE-488 Cable, 2 m

**GPIB USB Module**